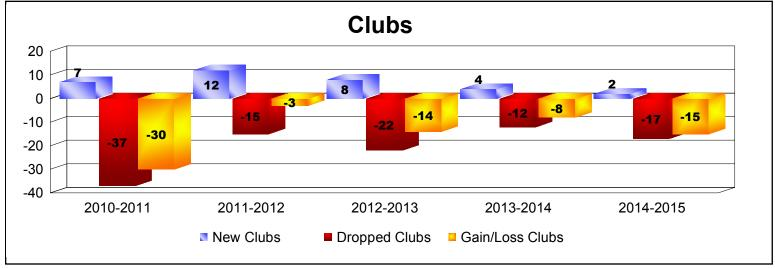
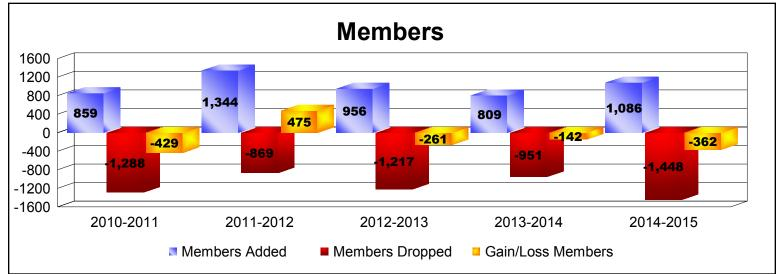
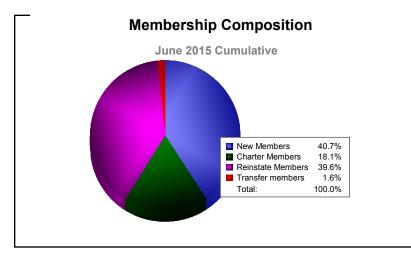
District 321 F

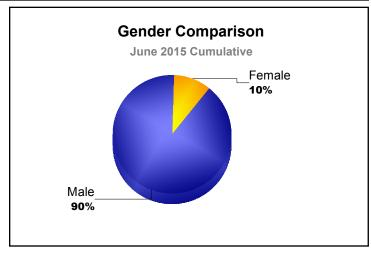
As of June 2015 Cumulative

Year	New Clubs	Dropped Clubs	Gain/ Loss Clubs	New Members	Charter Members	Reinstate Members	Transfer Members	Total Member Added	Total Members Dropped	Gain/ Loss Members
2010-2011	7	-37	-30	419	157	264	19	859	-1288	-429
2011-2012	12	-15	-3	790	309	224	21	1344	-869	475
2012-2013	8	-22	-14	561	184	186	25	956	-1217	-261
2013-2014	4	-12	-8	455	149	184	21	809	-951	-142
2014-2015	2	-17	-15	442	197	430	17	1086	-1448	-362
Average	7	-21	-14	533	199	258	21	1011	-1155	-144









MBR0065 Page 1 of 1 7/23/2015 9:09:41AM